# Jarret Structures is Your Partner





### Restello (Italy)

Spring shock absorbers installed at the abutments (F = 6000 kN, C = 600 mm) ø 600 mm



### Rome Olympic Stadium (Italy)

Spring shock absorbers connecting the metal roof to the

- to absorb thermal expansion/contraction
- to block and transmit the forces generated by high winds (F = 1000 kN, C =  $\pm$  180 mm,  $\varphi$  = 150 mm)



www.jarretstructures.com

73 Avenue Charles de Gaulle 95700 Roissy en France - FRANCE Tél.: +33 / (0) 3 22 74 31 08 - Fax : +33 / (0) 3 22 74 78 43 E-mail: afleroy@jarretstructures.com



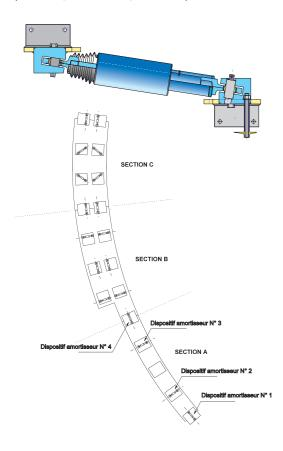
# Study and Analysis

JARRET STRUCTURES engineers have developed highly effective solutions by creating energy absorbing devices satisfying technical requirements related to structural characteristics, response spectra and maximum allowable acceleration.

In this respect, two software programs based on time history analysis, have been specially created to ensure the best possible protection through the optimization of the force-displacement characteristics of the energy absorbing devices.


## POINTE À PITRE (Guadeloupe)

Raizet airport access viaduct Seismic protection through the installation of 28 shock absorbers mounted in various combinations.  $(F = 880 \text{ kN}, C = \pm 105 \text{ mm}, \emptyset = 180 \text{ mm})$ 

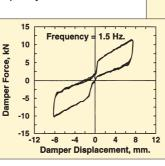


## LABORATORY **TESTING**

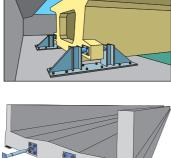
Shock absorber undergoing forced vibration testing at the L.C.P.C. in Nantes (France).

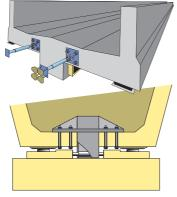


Very important for JARRET STRUCTURES systems, the area of the " force/stroke " curve determines the energy capacity of the device.



Actual performance curve of a spring-shock absorber tested at the State University of New York (SUNY) at

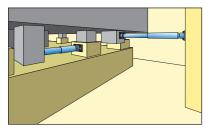


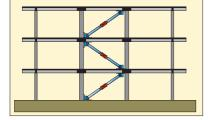


### **CIVIL STRUCTURES**

No matter what type of structure, bridge or viaduct, JARRET STRUCTURES has created shock absorbers which dissipate a large part of the kinetic energy, reducing the displacement of the deck and minimizing the forces on the abutments and supporting columns.

Installation of springshock absorbers allows the creation of a virtual longitudinal fixed point on the abutment and a transverse virtual fixed point on the pile.





### **BUILDINGS**

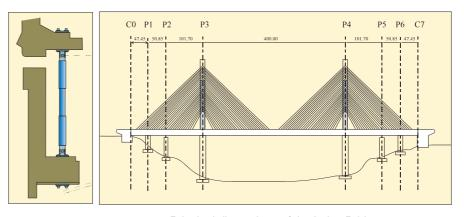
JARRET STRUCTURES devices are easily adapted to meet the requirements of different types of

- As an energy dissipation device in a base isolation system
- The reduction of inter-story drift for flexible structures


### **Brest** (France)

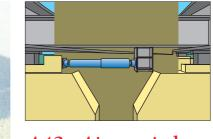
### Iroise Bridge

Protection against lateral wind loading and traffic loads by the installation of 8 vertically mounted shock absorbers.  $(F = 250 \text{ kN}, C = \pm 160 \text{ mm}, \emptyset = 170 \text{ mm})$ 



Principal dimensions of the Iroise Bridge

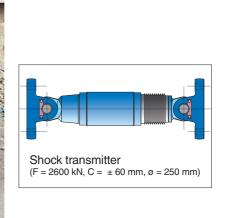


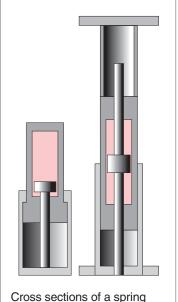




A43 - Aiton viaduct (France)

Longitudinal protection achieved by the installation of shock absorbers at the abutments. Lateral protection achieved by the installation of shock absorbers at the piles.  $(F = 500 \text{ kN}, C = \pm 130 \text{ mm}, \emptyset = 180 \text{ mm})$ 





shock absorber and shock absorber.